

LOCAL VETERANS ASSISTANCE PROGRAM (LVAP)

USER MANUAL

Disabled American Veterans

Local Veterans Assistance Program

COPYRIGHT © 2022

By Disabled American Veterans

The DAV logo is used herein under license

Printed in the United States of America

ALL RIGHTS RESERVED

No part of this work covered by the copyright herein may be reproduced or used in any form or by any means outside the DAVOBJECTIVES OF THIS USER MANUAL

The goals of this user manual are as follows:

- To allow the user to define each of the various types of LVAP job descriptions and determine which job description most accurately reflects the type of volunteer work performed.
- To provide instruction on using the Monthly Reporting Form 60 LVAP including:
 - o Reporting LVAP hours for a new volunteer
 - o Reporting LVAP hours for existing volunteers
 - o Updating volunteer personal information
 - o Sending LVAP hours to DAV National Headquarters
- To provide instruction for removing a volunteer due to:
 - Move to another state/city
 - Suspension of volunteer duties
 - o Death

TABLE OF CONTENTS 5 About the Local Veterans Assistance Program LVAP Job Descriptions and Definitions 6 Sample Monthly Reporting Form 60 - LVAP7 Instructions for the Monthly Reporting Form 60 - LVAP8 Reporting Hours for New Volunteers 8 Reporting Hours for Existing Volunteers 13 Changes to Volunteer Personal Data 16 Sending Reports to DAV National Headquarters 17 Removing Volunteer Data 18 Change of Location 18 19 Suspension Deceased Volunteer 20 Volunteer Incentive Milestones 21 Voluntary Services Contact Information 22

ABOUT THE LOCAL VETERANS ASSISTANCE PROGRAM

The Local Veterans Assistance Program (LVAP) was established in 2007 to facilitate and recognize initiatives in which volunteers can contribute their skills, talents, professional abilities and time in ways that benefit veterans residing within their local communities.

The program empowers individuals to find and develop new and unique ways to support veterans and their families by providing resources, assistance or help with everyday needs.

LVAP initiatives are carried out through departments, chapters, auxiliary units, associated organizations, corporations and individuals.

Since the inception of the program, 57,513 volunteers have donated nearly 11.5 million hours to veterans residing in their local communities

DAV is required to report volunteer hours to Congress, watchdog groups, members and donors

LVAP Volunteers can dedicate their time in the following ways

- Chapter and Department Service Officer work
- o DAV Specific outreach efforts
- Fundraising efforts
- o DAV/DAVA Special Events (State Fair, Homeless Assistance including Stand Downs, Etc.
- o Direct assistance to veterans, surviving spouses, or families
- o Seminars, Training, and Activities designed to Operate Chapter / Department smoothly
- o Grassroots Legislation

Volunteers that donate their time to DAV become eligible for the Volunteer Recognition Program

LVAP JOB DESCRIPTIONS AND DEFINITIONS

Chapter Service Officer - These are any hours worked by an official DAV Chapter Service Officer. Hours reported as CSO without a certification from the DAV National Service and Legislative HQ will not be credited. These hours should be reported whether the CSO is working in a paid, or non-paid position.

DAV Outreach - These are any hours dedicated to the furtherance of DAV's Mission and/or programs. Examples include: Seminars, Workshops, Training, VAVS Certification, Volunteer Driving Certification, Disaster Relief and thrift store activities. (Department and Chapter meetings that include a formalized seminar, workshop or training for DAV related programs may be reported as DAV Outreach. Meetings that do not include these sessions should not be reported.)

Department Service Officer - These are any hours worked by an official DAV Department Service Officer. Hours reported as DSO without a certification from the DAV National Service and Legislative HQ will not be credited. These hours should be reported whether the DSO is working in a paid, or non-paid position.

Fundraising - These are any hours performed for DAV Fundraising events. This should include hours for event planning, as well as day of event activities. Examples include: Forget-Me-Not drives, sweepstakes, Golden Corral events, local 5k events, etc.

Grassroots: Legislative - These are hours completed by a Benefits Protection Team Leader for the furtherance of DAV legislative efforts.

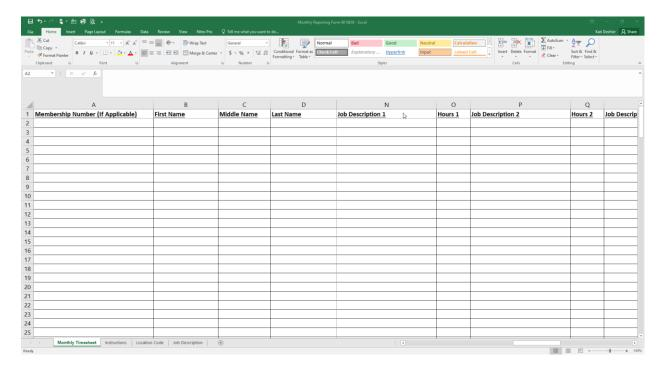
Homeless Stand Down - These are any hours completed for the planning and day of activities for a local Homeless Veterans Stand Down.

LVAP - Any hours completed for Department and/or Chapter initiatives that do not fit into a specific LVAP category.

Special Events - Any hours dedicated to a DAV or DAV Auxiliary event such as State Fairs, National Guard Mobilizations/Demobilizations, Memorial Day events, Veterans Day events etc. (Time spent in Department and Chapter meetings planning special events may be reported under Special Events. Meeting times that is not dedicated to event planning should not be reported.)

Veteran Assistance - Any hours dedicated to the direct assistance of veterans, spouses and families. Examples include: Yard Work, Home Repairs, Grocery Shopping, Caregiver Respite, and Rides to medical appointments (using private vehicles).

Sample Monthly Reporting Form 60 - LVAP



This is an example of the Monthly Timesheet. You will use this timesheet to report any hours volunteered through the Local Veterans Assistance Program.


You can find the blank form on the DAV Members Only Portal – here

If you would like the form populated with your department or chapter's active volunteers, please contact vavs@dav.org to request this form.

Instructions for the Monthly Reporting Form 60 – LVAP

(These instructions are also included on the Instructions worksheet in the monthly reporting workbook.)

Reporting Hours for New Volunteers:



- 1. Open the Monthly Reporting Form 60 LVAP Excel workbook.
 - a. The second worksheet in the Excel file is a list of detailed instructions for completing the Form 60.

	Α	В	С	D
1	Membership Number (If Applicable)	First Name	Middle Name	Last Name
2				
3				
4				
5				
6				
7				
8				
9				
10				
11				
12				

- 2. Go to the Monthly Timesheet worksheet in the Monthly Reporting Form 60 LVAP Excel workbook.
- 3. You will need to fill out the following information on any volunteers: If you already have volunteer information populated on the form, you can simply add any new volunteer information to the first blank line of the form.

Please indicate new volunteers using red font.

a. Membership Number – Not Required

If the volunteer is a DAV or DAV Auxiliary member, you can enter their membership number here. This information is not required but is helpful in determining if the proper volunteer is receiving credit for the hours. This is especially helpful if the volunteer does not wish to provide their address or other identifying information. If a membership number is provided the address information can be left blank.

b. First Name – Required

The name is required for every volunteer for whom hours are reported. This is an essential field because without a name we are not able to properly credit the volunteer for their hours. If this field is blank, it will result in the failure of data being uploaded into the system.

- c. Middle Name Not Required
 - This information is not required but is helpful in determining if the proper volunteer is receiving credit for the hours.
- d. Last Name Required

The name is required for every volunteer for whom hours are reported. This is an essential field because without a name we are not able to properly credit the volunteer for their hours. If this field is blank, it will result in the failure of data being uploaded into the system.

	E	F	G	Н	1
1	Address Line 1	<u>City</u>	<u>State</u>	<u>Zip</u>	<u>Email</u>
2					
3					
4					
5					
6					
7					
8					
9					
10					
11					
12					

e. Address Line 1 – Required

The address is now required for every volunteer for whom hours are reported. This is an essential field because without it we are not able to properly credit the volunteer for their hours. If this field is blank, it will result in volunteer hours being added to the department or chapter rather than the individual. There is no way to credit this to an individual later.

f. City – Required

The address is now required for every volunteer for whom hours are reported. This is an essential field because without it we are not able to properly credit the volunteer for their hours.

g. State – Required

The address is now required for every volunteer for whom hours are reported. This is an essential field because without it we are not able to properly credit the volunteer for their hours.

h. Zip – Required (Please enter the zip code without the +4 of the postal code)
The address is now required for every volunteer for whom hours are reported. This is an essential field because without it we are not able to properly credit the volunteer for their hours.

If your zip code has a leading zero and the entry has dropped the leading 0 please highlight column G on the worksheet and right-click your mouse. From here choose Format Cells – Category: Special – Type: Zip Code – Click OK

i. Email – Not Required

This information is not required but is helpful in determining if the proper volunteer is receiving credit for the hours. This is especially helpful if there is more than one volunteer with the same name residing at the same location.

	J	K	L	M
1	<u>Phone</u>	Date Of Birth	<u>Location</u>	Date Volunteered
2				
3				
4				
5				
6				
7				
8				
9				
10				
11				
12				

j. Phone – Not Required

This information is not required but is helpful in determining if the proper volunteer is receiving credit for the hours. This is especially helpful if there is more than one volunteer with the same name residing at the same location.

k. Date of Birth – Not Required

This information is not required but is helpful in determining if the proper volunteer is receiving credit for the hours. This is especially helpful if there is more than one volunteer with the same name residing at the same location.

1. Location – Required

This is the Organization ID number. If you report hours for more than one chapter, or for a chapter and department, you can use the same spreadsheet, just be sure to change the location field as appropriate. A complete listing of location codes is located on the Location Codes worksheet.

The location is required because without this critical information, the hours will not be reported to the correct department. Hours reported under a chapter's location code will roll up to the department in which that chapter belongs.

m. Date Volunteered – Required

Please report the volunteer's hours as a bulk total for the month by entering the ending date for the month in which the hours were volunteered. Ex. If the volunteer helped each Friday in January for 5 hours, their 25 hours would be reported with a date volunteered of 1/31/2020.

4	N	0	Р	Q	R	S	T	U	V	W
1	Job Description 1	Hours 1	Job Description 2	Hours 2	Job Description 3	Hours 3	Job Description 4	Hours 4	Job Description 5	Hours 5
2										
3										
4										
5										
6										
7										
8										0
9										
10										
11										
12										

n. Job Description 1 – Required

Please choose the appropriate type of hour from the drop-down provided. A brief description of the various types are provided above, as well as on the Instructions worksheet in the monthly reporting workbook.

The job description is required because without this critical information, the hours will not be reported as the correct type. If this field is blank, it will result in the failure of data being uploaded into the system.

o. Hours 1 – Required

This is the number of hours the volunteer should receive credit for on any given day, or as a monthly total.

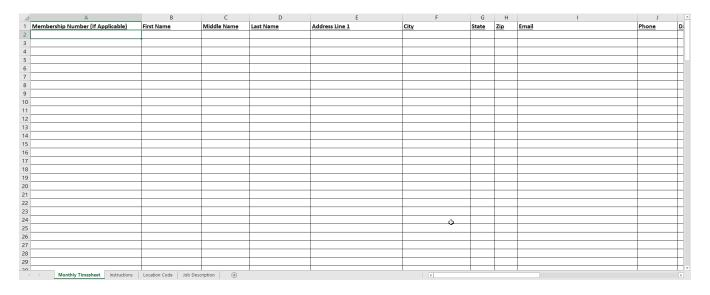
p. through w.

You can enter up to 5 different job descriptions with corresponding hours on a single row. If the volunteer has performed more than 5 different types of hours in a month, please enter a second line for that volunteer.

The second line must also include all the required personal information.

Please indicate new volunteers using red font.

Reporting Hours for Existing Volunteers



1. Go to the Monthly Timesheet worksheet in the Monthly Reporting Form 60 – LVAP Excel workbook.

	I	J	а	0	^
1	<u>Phone</u>	Date Of Birth	Location	Date Volunteered	<u>Job</u>
2					
3			٥		
4					
5					
6					
7					
8					
9					
< ->	Monthly Timesheet Instructions Location Codes	Job Descriptions +	: 4		- b

2. For existing volunteers, you can leave their personal data on the form from month to month and simply add the following information:

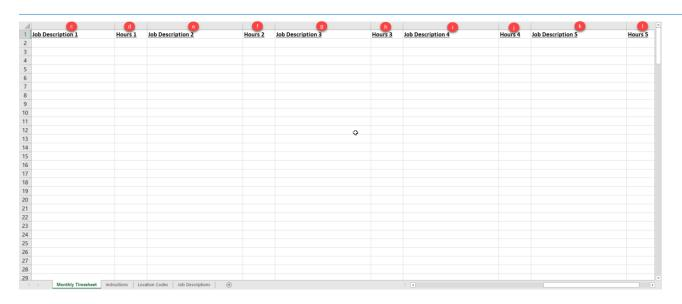
a. Location - Required

This is the Organization ID number. If you report hours for more than one chapter, or for a chapter and department, you can use the same spreadsheet, just be sure to change the location field as appropriate. A complete listing of location codes is located on the Location Codes worksheet.

The location is required because without this critical information, the hours will not be reported to the correct department. Hours reported under a chapter's location code will roll up to the department in which that chapter belongs.

b. Date Volunteered – Required

Please report the volunteer's hours as a bulk total for the month by entering the ending date for the month in which the hours were volunteered. Ex. If the volunteer helped each Friday in January for 5 hours, their 25 hours would be reported with a date volunteered of 1/31/2020.



c. Job Description 1 – Required

Please choose the appropriate type of hour from the drop-down provided. A brief description of the various types are provided above, as well as on the Instructions worksheet in the monthly reporting workbook.

The job description is required because without this critical information, the hours will not be reported as the correct type. If this field is blank, it will result in the failure of data being uploaded into the system.

d. Hours 1 – Required

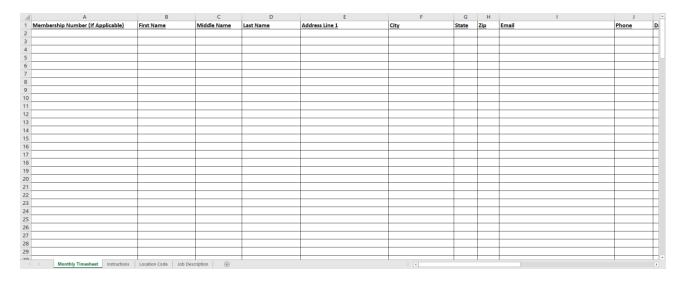
This is the number of hours the volunteer should receive credit for on any given day, or as a monthly total.

e. through l.

You can enter up to 5 different job descriptions with corresponding hours on a single row. If the volunteer has performed more than 5 different types of hours in a month, please enter a second line for that volunteer.

The second line must also include all the required personal information.

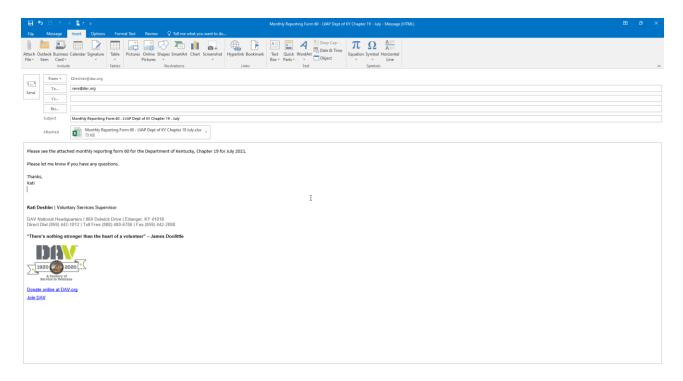
Changes to Volunteer Personal Information:



1. If a volunteer makes changes to their personal data, you can simply type the new information into the existing row and column. This will overwrite the data in the worksheet and the DAV Voluntary Services team will make the change when we receive the reporting form.

Please indicate changes to personal information using red font.

Sending Reports to DAV National Headquarters:

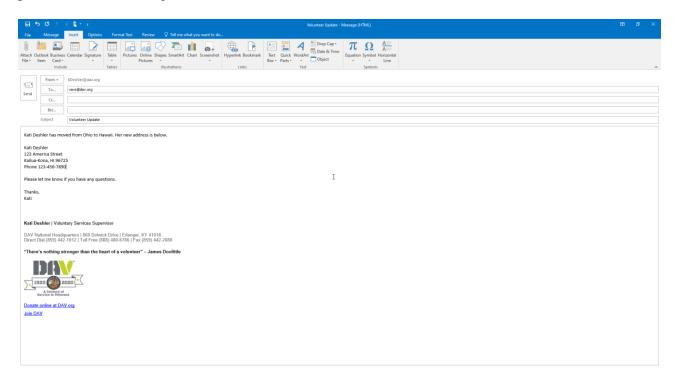


- 1. Send the monthly report in an email to DAV Voluntary Services at vavs@dav.org.
 - a. Please include:
 - i. State Department Name
 - ii. Chapter Number
 - iii. Month for which you are reporting
 - iv. Contact information for any questions

NOTE Some DAV State Departments prefer that all Chapters report their monthly hours directly to the department. Please check with your State Department to determine how they would like the hours reported.

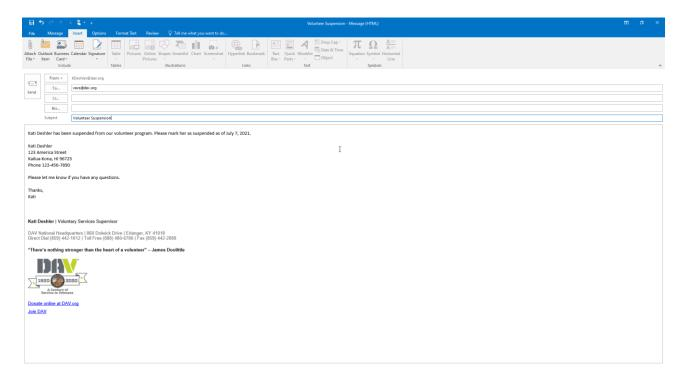
Removing Volunteer Data:

Change of Location: If an existing volunteer informs you of a move that will take them out of your area, please do the following:



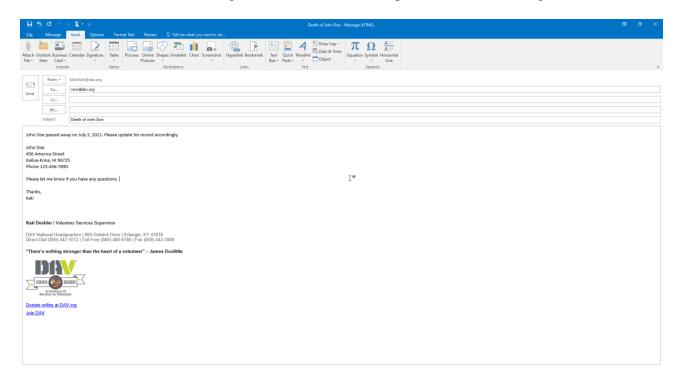
- 1. Send an email to DAV Voluntary Services at vavs@dav.org.
 - a. Please include:
 - i. Volunteer Name
 - ii. New Address
 - iii. New Phone
 - iv. Contact information for any questions
- 2. Open the Monthly Reporting Form 60 LVAP and highlight the row that contains the volunteer's personal information, Right Click, choose Delete

Suspension of Volunteer: If an existing volunteer has been suspended from your program, please do the following:



- 1. Send an email to DAV Voluntary Services at vavs@dav.org.
 - a. Please include:
 - i. Volunteer Name
 - ii. Address
 - iii. Phone
 - iv. Reason for suspension
 - v. Contact information for any questions
- 2. Open the Monthly Reporting Form 60 LVAP and highlight the row that contains the volunteer's personal information, Right Click, choose Delete

Death of Volunteer: If an existing volunteer has deceased, please do the following:



- 1. Send an email to DAV Voluntary Services at vavs@dav.org.
 - a. Please include:
 - i. Volunteer Name
 - ii. Address
 - iii. Phone
 - iv. Date of Death
 - v. Contact information for any questions
- 2. Open the Monthly Reporting Form 60 LVAP and highlight the row that contains the volunteer's personal information, Right Click, choose Delete

Volunteer Incentive Milestones:

At each volunteer mile or hour milestone, the volunteer will receive a generous gift from DAV as a token of DAV's appreciation for dedicating their time to helping veterans.

Incentive Level	Hours	Miles
Level 1	1	1
Level 2	50	2,500
Level 3	100	5,000
Level 4	150	7,500
Level 5	200	10,000
Level 6	250	15,000
Level 7	500	25,000
Level 8	750	35,000
Level 9	1,000	50,000
Level 10	2,000	75,000
Level 11	3,000	100,000
Level 12	5,000	150,000
Level 13	7,500	175,000
Level 14	10,000	200,000

Contact Information for DAV Voluntary Services at National Headquarters:

Email: vavs@dav.org

Mail: Voluntary Services

860 Dolwick Drive Erlanger, KY 41018

Phone: (859) 441-7300 ext. 1313

Toll Free: (877) 426-2838 ext. 1313